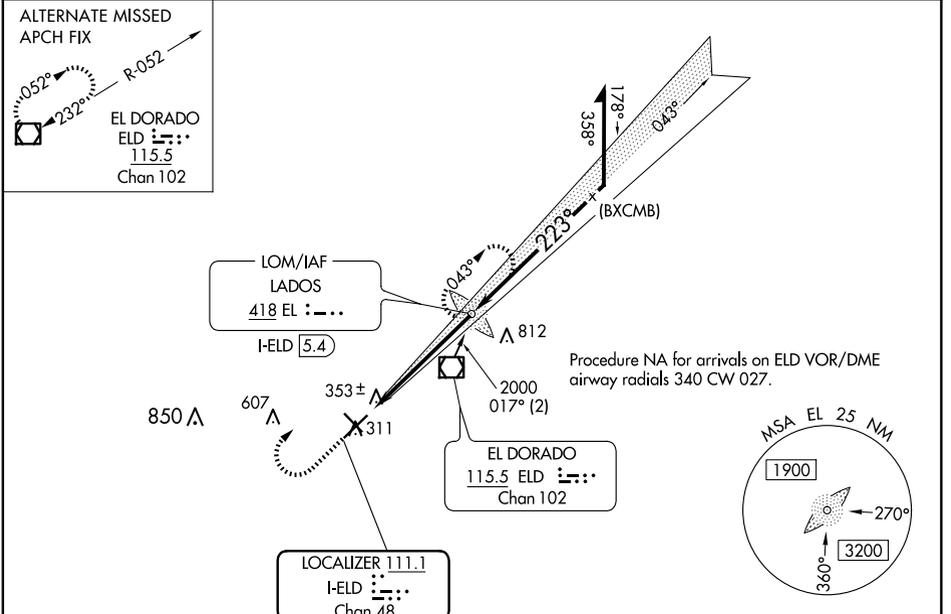


LOC/DME I-ELD 111.1 Chan 48	APP CRS 223°	Rwy Idg 6601 TDZE 259 Apt Elev 277
---	------------------------	---

ILS or LOC RWY 22

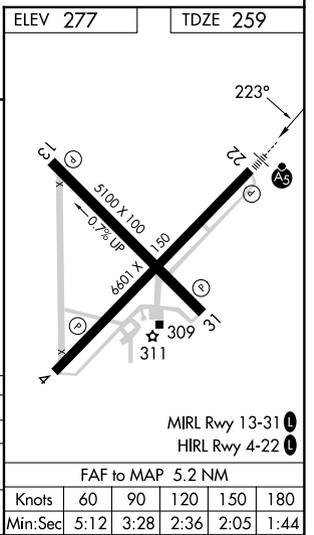
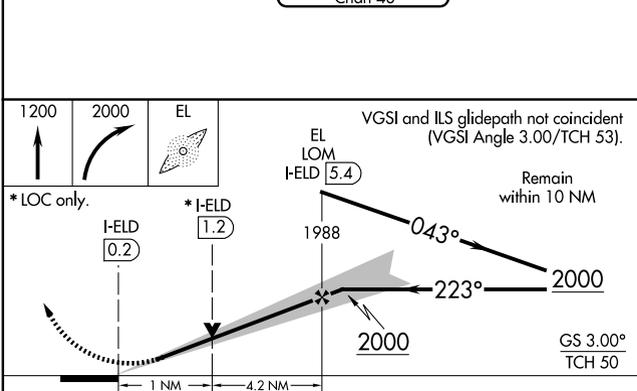
SOUTH ARKANSAS RGNL AT GOODWIN FLD (E.L.D)

ADF required.		MALSR 	MISSED APPROACH: Climb to 1200 then climbing right turn to 2000 direct LADOS LOM and hold.
ASOS 118,325	FORT WORTH CENTER 128.2 269.1	UNICOM 123.0 (CTAF)	



SC-1, 15 MAY 2025 to 12 JUN 2025

SC-1, 15 MAY 2025 to 12 JUN 2025



CATEGORY	A	B	C	D
S-ILS 22	459-1/2 200 (200-1/2)			
S-LOC 22	620-1/2 361 (400-1/2)		620-3/4 361 (400-3/4)	
CIRCLING	740-1 463 (500-1)	920-1 643 (700-1 3/4)	920-2 643 (700-2)	